# **AUSTRALIAN CASH MARKET REPORT**



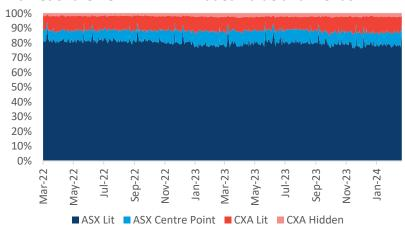
# Week of 26 February 2024 to 01 March 2024

### **ON-MARKET Traded Value**

The value of trades executed on the order books (Lit or Dark) of ASX and CBOE Australia (CXA).

	Market	ASX \$million		CXA \$million			
	TOTAL \$million	TOTAL	TradeMatch	Centre Point	TOTAL	Lit	Hidden
26/02/24	6,295.6	5,464.6 86.8%	4,958.4 78.8%	506.2 8.0%	<b>830.9</b> 13.2%	695.1	135.9
27/02/24	6,738.9	5,909.1 87.7%	5,294.5 78.6%	614.6 9.1%	<b>829.8</b> 12.3%	669.2 9.9%	160.6 2.4%
28/02/24	6,829.1	5,927.1 86.8%	5,23 <b>7</b> .9 76.7%	689.1 10.1%	<b>902.1</b> 13.2%	723.1 10.6%	179.0 2.6%
29/02/24	12,048.9	11,105.6 92.2%	10,451.1 86.7%	654.5 5.4%	<b>943.3</b> 7.8%	743.0 6.2%	200.3
01/03/24	6,519.0	5,698.6 87.4%	5,139.4 78.8%	559.2 8.6%	<b>820.5</b> 12.6%	692.0 10.6%	128.5 2.0%
Average	7,686.3	88.7%	80.9%	7.9%	11.3%	9.2%	2.1%

#### **Market Share - ON MARKET Traded Value and Trends**



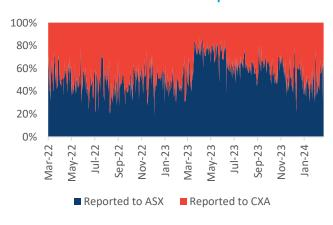


### **OFF-MARKET Value**

The value of trades executed outside the order books of ASX or CXA that are subsequently reported to either ASX and CXA for publication and Broker Preferencing. This includes NBBO (Price Improvement trades), Block (Specials and Portfolio Specials trades) and Others (Late trades, Overseas trades, ETF Special trades and Preferenced trades).\* All OFF-MARKET trades are Dark.

	Market TOTAL \$million	ASX \$million	CXA \$million
26/02/24	1,504.4	<b>899.5</b> 59.8%	604.9 40.2%
27/02/24	2,118.9	1,354.9 <sub>63.9%</sub>	<b>764.0</b> 36.1%
28/02/24	2,469.1	<b>786.9</b> 31.9%	1,682.2 68.1%
29/02/24	3,707.2	2,544.3 68.6%	<b>1,162.9</b> 31.4%
01/03/24	1,831.7	1,083.1 59.1%	<b>748.7</b> 40.9%
Average	2,326.3	57.3%	42.7%

#### **Market Share - OFF-MARKET Reported value**



# **AUSTRALIAN CASH MARKET REPORT**



## LIT and DARK trading

**Dark** represents the execution of orders that were not displayed prior to execution.

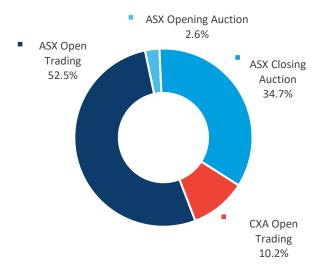
**Lit** represents the execution of orders that were displayed prior to execution.

**Dark Block** means any **Dark, Off-Market** trade that makes use of the block special size threshold or portfolio special threshold.

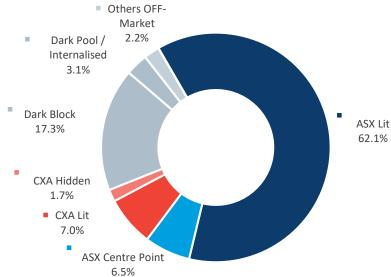
**Dark Pool / Internalised** means Off Market trades with price improvement.

**Other Off-Market** includes Late trades, Overseas trades, ETF Special trades and Preferenced trades.

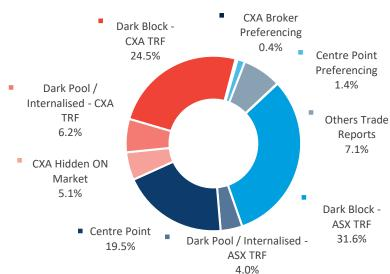
### LIT breakdown



## MARKET breakdown



### **DARK breakdown**



	TOTAL	ASX	СХА
ON-Market	76.8%	68.2%	8.6%
<b>OFF-Market</b>	23.2%	13.4%	9.8%
TOTAL	100.0%	81.6%	18.4%

	TOTAL	ON Market	OFF Market
Lit	69.1%	69.1%	
Dark	30.9%	7.7%	23.2%
TOTAL	100.0%	76.8%	23.2%

This report covers all equity, warrant and interest-rate market transactions traded on or reported to ASX and CXA. Data is sourced from ASX and IRESS.

\*Explanation of technical terms. Block Special – a crossing above the block special threshold which is executed off market and then reported to either ASX TRF or CXA TRF. Portfolio Special – a crossing of a portfolio of securities above the relevant threshold which is executed off market and then reported to either ASX TRF or CXA TRF. All of the above are included in the off-market reported value. TradeMatch is the ASX central limit orderbook. The TradeMatch totals include trades matched during the opening and closing auctions. Centre Point is the ASX anonymous mid-point matching service.

© Copyright 2024 ASX Limited ABN 98 008 624 691. All rights reserved 2024

This is not intended to be financial product advice. To the extent permitted by law, ASX Limited ABN 98 008 624 691 and its related bodies corporate excludes all liability for any loss or damage arising in any way including by way of negligence.